
Accommodation Strategy annual update

ASC Cabinet Committee

23 November 2017



Accommodation Strategy

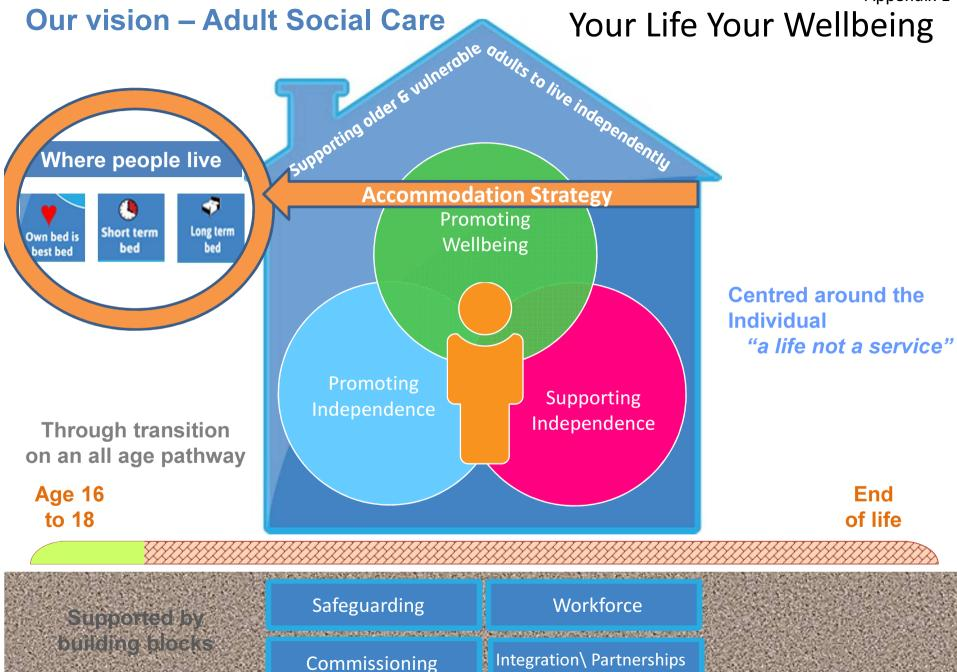
Better Homes: Greater Choice

Christy Holden - Head of Commissioning Strategic and Corporate Services



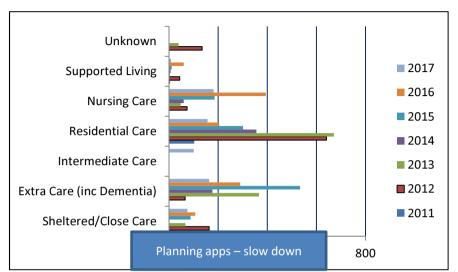







Accommodation Strategy



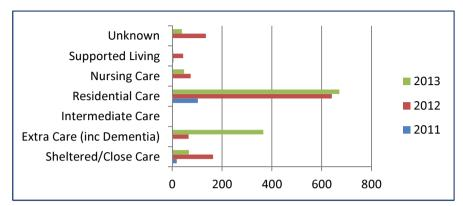


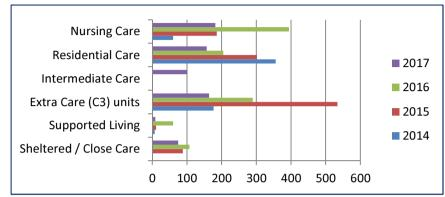






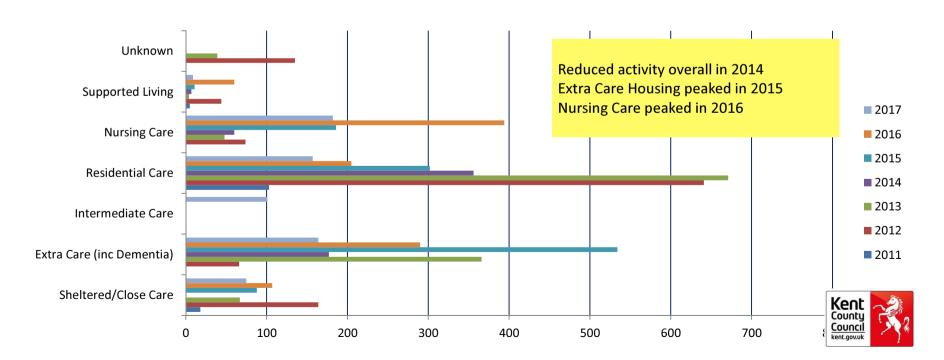
Progress – all client groups





2011-2013 = 2445 units/beds (av 815 p/y)
Three years measured

2014-2017 = 3465 units/beds (av 990 p/y)
Three and a half years measured - half year for 2017



Housing (with care) applications comparison Appendix 1

	2011-2013	2014-7/2017	+/-		
Ashford	125	241	116		
	4.60	0.45			
Canterbury	163	215	52		
Dartford	6	0	-6		
Dover	81	0	-81		
Gravesend	0	0	0		
Maidstone	140	77	-63		
Sevenoaks	81	46	-35		
Shepway	0	200	200		
Swale	0	215	215		
Thanet	60	56	-4		
Tonbridge & Malling	5	335	330		
Tunbridge Wells	73	137	64		
Total	734	1522	788		
Average per year	245	435			

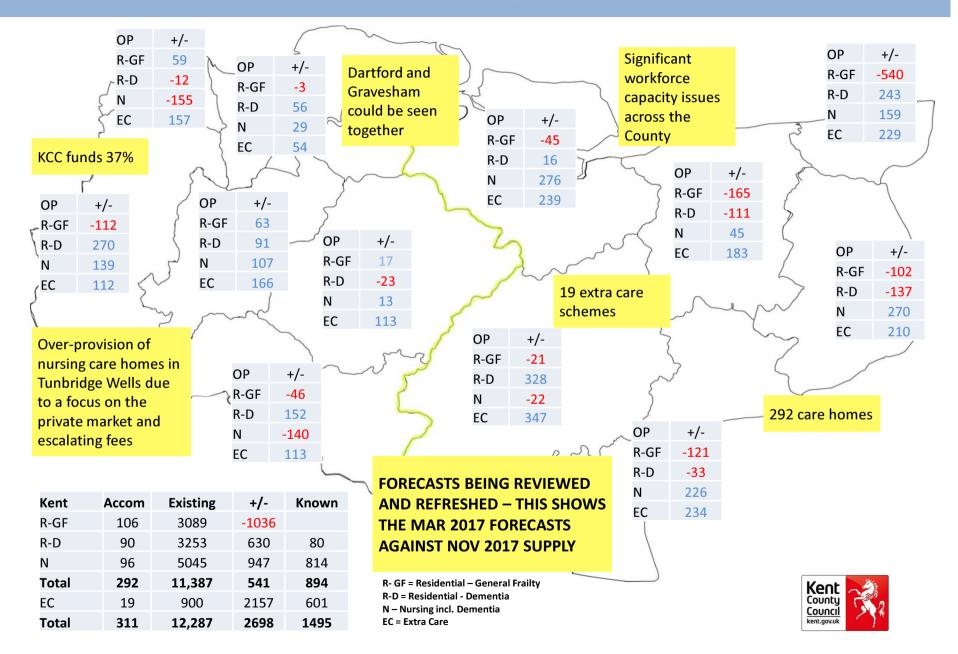


Care Homes applications comparison

			_		
	2011-2013	2014 - 7/2017	+/-		
Ashford	101	138	37		
Canterbury	249	520	271		
Dartford	38	274	236		
Dover	0	19	19		
Gravesend	0	0	0		
Maidstone	387	121	-266		
Sevenoaks	198	315	117		
Shepway	25	125	100		
Swale	138	292	154		
Thanet	73	10	-63		
Tonbridge and Malling	83	117	34		
Tunbridge Wells	419	12	-407		
Total	1711	1943	232		
Av p/y	570	555			



Older People Summary – October 2017



Care Home Movement – Older People - Kent Appendix 1

CCG Area	Total Care Homes 2014	Beds 2014	Average Size	Total Closed	Beds closed	Average Size	Total Opened	Beds Opened	Average Size	Total Homes*	Total Beds*	Average Size Nov-17	
Ashford	20	772	39	3	55	18	1	60	60	18	832	46	
C4G	52	1703	33	11	217	20	2	120	60	43	1686	39	
DGS	41	1690	41	6	189	32	2	37	19	37	1478	40	
SKC	77	2224	29	14	314	22	1	79	79	63	2092	33	
Swale	17	680	40	1	36	36	0	0		16	634	40	
Thanet	49	1362	28	6	162	27	0	0		43	1423	33	
WK	79	3164	40	13	375	29	6	450	75	72	3242	45	
Total	335	11595	35	54	1348	25	12	746	62	292	11387	39	
										*Includes Data Quality			

CQC data over 18 month period (2013-2014) showed average size of home registering was 57 beds and de-registering was 28 beds

Average Care Home Size in Kent:

2014 = 35

2016 = 36

2017 = 39

Av. Size opening = 50

Av. Size closing = 25

In 2016 – 3 care homes opened with a total of 221 beds 16 care homes closed with a total of 402 beds 2017 so far: 2 opened (159 beds plus an extension of 42); 10 closed (303 beds)

Net reduction of care homes between 2014 and 2017*: 43 homes – 208 beds (total closed 54; 1348 beds – total opened 12; 746 beds) *data adrift by 1 home No. of care home beds in planning at end of 2016 - **292**

No. of care home beds under construction at end 2016 – **417**

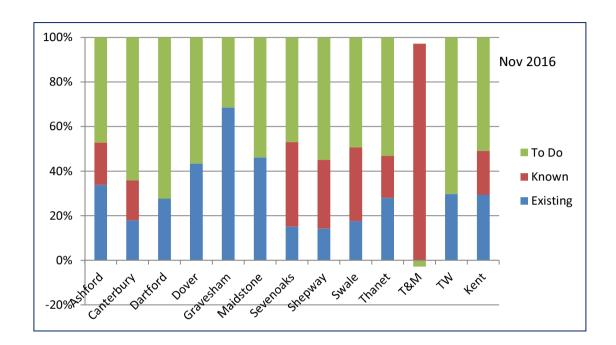
4 homes ready:367 beds

Operational difficulties in securing beds for people with very high dementia needs – workforce, skills and wrap around community support shortfalls

The Accommodation Strategy predicted closures where there is an over-supply – further this relies on the development of Extra Care Housing with appropriate care and support which has currently stalled due to Welfare Reform changes and consultations



Extra Care Housing



Three schemes actively progressing – due to complete in 2018 (all in TMBC area)

Ongoing discussions with developers – current hiatus in active developments due to the Supported Accommodation Review and 1% social rent reductions

No. ECH opened in 2016 – 5 schemes 228 flats No. ECH planning in 2016 – 3 schemes 184 flats No. ECH under construction at end 2016 – 0

Flats in operation end 2016 = 900 Flats needed by 2021 = 3057 (2157 to do) Active discussions for a potential further 601 flats Phase 3 Transformation assessment further evidences the benefit and need for more extra care housing – with additional focus, the forecasts may considerably increase

November 2016 was the first month since 2008 where no extra care housing schemes are under construction – active discussions with providers and developers, planning applications made



Accommodation for people with Learning Disabilities

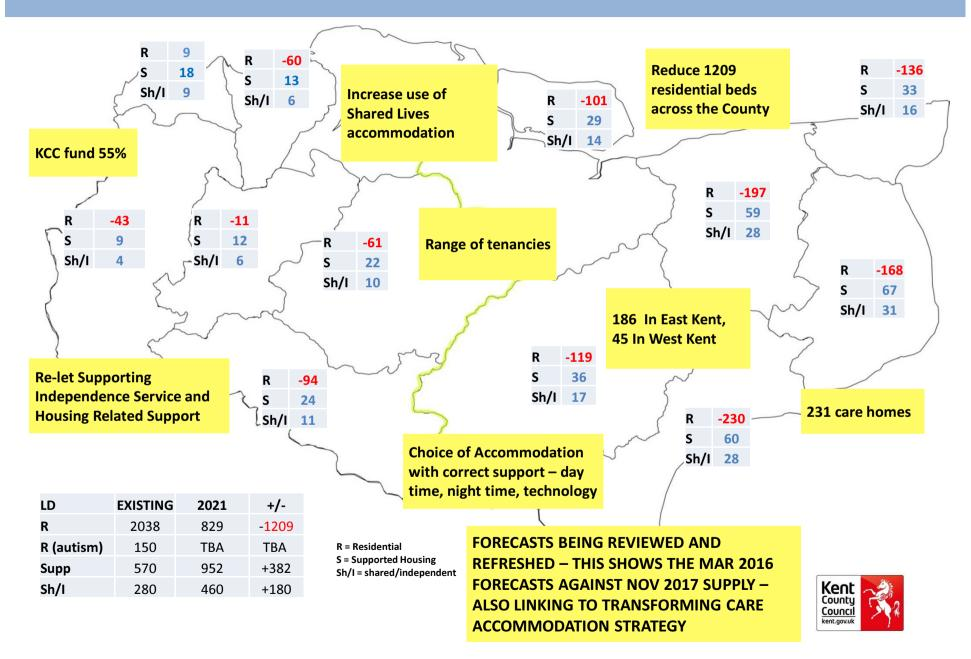








People with Learning Disabilities Summary



Accommodation for people with Mental Health needs

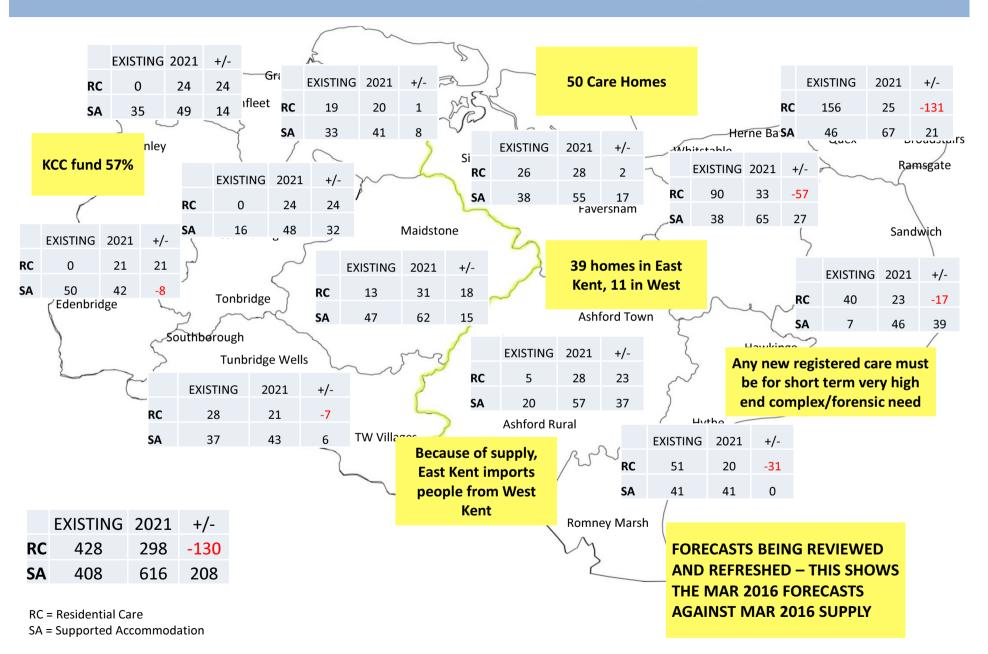




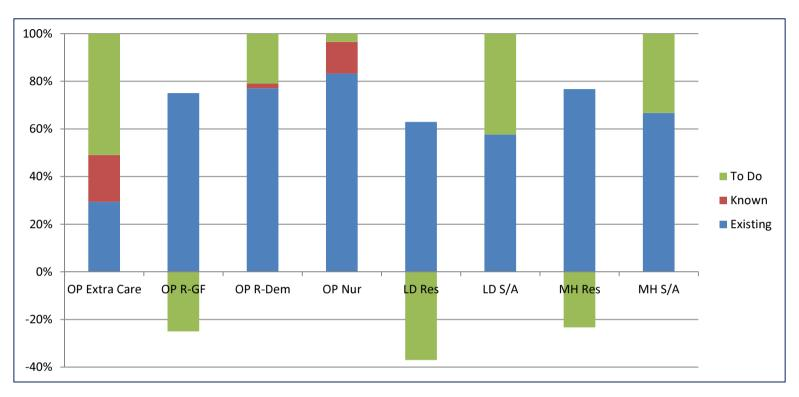




Mental Health Accommodation – by District



Summary



Kent Profile – District Councils (housing) to support with extra care housing and supported accommodation; District Councils (planning) to support with all new developments needed; KCC Commissioners to work with providers on de-registering and re-modelling where needed; wider role for VCSE for shared lives plus; CCG's to share information on bed modelling exercises including use of their estate and commissioning plans for managing what needs to be targeted

Accommodation Strategy – Impact on Implementation

Welfare Reform and Work Bill



Housing and Planning Act 2016



Department for Communities and Local Government

200

Department for Work & Pensions

Funding for Supported Housing

Consultation

November 20^o
Department for Communities and Local Governme
Department for Work and Pension

- Social and affordable rents to be reduced by 1% a year between 2016 and 2019
- Cap housing benefit at LHA rates from 2018 to stop social landlords charging "inflated rents"
- KCC responded to the consultation on 13 February 2017
- Direct discussions with SoS for CLG



Sajid Javid MP Secretary of State for Communities and Local Governmen 2 Marsham Street

Supported Housing Consultation

Last week we touched upon the consultation on the review of supported accommodation. Kent County Council is submitting its own comprehensive response to the consultation.

he consultation is about how to successfully make a new funding model work; no

Complications









Transforming health and social care in Kent and Medway

Sustainability and Transformation Plan

21st October 2016 Work in progress












Opportunity



Accommodation Strategy – moving forwards Appendix 1



 Housing White Paper published February 2017 – looks to release family housing by incentivising older people to downsize – current hiatus in development of supported accommodation – Green Paper was due in the Summer – outcome due "very soon"



- Commons Select Committee launch an inquiry into housing for older people February 2017
- Current Planning Consultation 'Planning for the right homes in the right places' One of the sections is 'Planning for a mix of housing needs', with a focus on Older People.



Accommodation Strategy – Particular areas Appendix 1

- 1. Isle of Sheppey need nursing care home and Extra Care Housing formal project to start to take forward working with Infrastructure and Gen2
- 2. Thanet need nursing care homes, restrictions on workforce skill and capacity, Workforce Group as part of STP, specific discussions with the Trade Associations and Skills for Care
- 3. County-wide newer care home developments targeted mainly at self funders, offering high rates for local authority placements that are unaffordable Market Analysis underway
- **4. Faversham and Swanley** working with Registered Providers on remodelling existing schemes
- **5. County-wide** developing supported accommodation for people with Learning Disabilities including Transforming Care
- **6. Faversham** developing supported accommodation for people with Autism
- **7. Dover and Canterbury City** needs supported accommodation for people with Mental Health needs under the Horizon's project



To Do:

Refresh <u>all current forecasts</u> to 2031 (SBDI support)

People with Physical Disabilities – due late 2017/early 2018

<u>People with Autism</u> – Public Health completed needs assessment, to include accommodation

Care Leavers – 16-25 Accommodation – due end 2017





Appendix 1



Christy Holden, Head of Commissioning – Accommodation Strategic and Corporate Services

